NAME:

Last Name. (Print)

First Name

STUDENT NUMBER: _____



The Irving K. Barber School of Arts and Sciences

Physics 102—Winter 2012/2013 – Term 2 FINAL EXAMINATION

Instructor: Jake Bobowski

Wednesday, April 10, 2013

Time: 09:00 - 12:00

Location: GYM

This Examination was prepared by Jake Bobowski Not including this coversheet, the exam consists of 16 numbered pages.

- Attempt all problems.
- The last two pages contain potentially useful formulae and may be detached.
- Include 3 significant figures and units for all numerical answers.
- If necessary, you may use the backs of pages for additional space or rough calculations.

You must clearly show your work to receive full credit. Writing down only the correct final answer will not earn full credit.

MC	11	12	13	14	15	16	total
20	10	10	10	10	10	10	80

PHYSICS 102 2012/13 Term 2

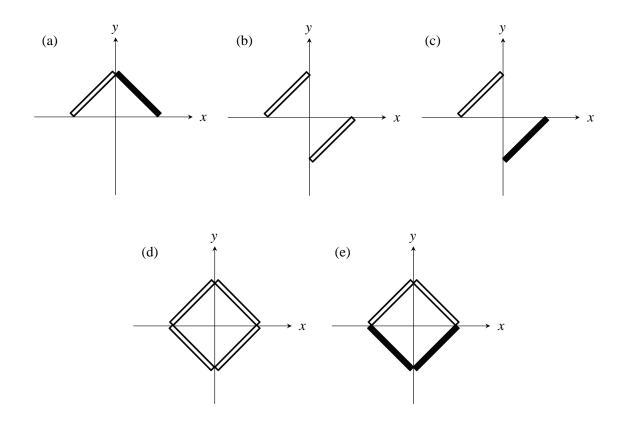
Final Examination

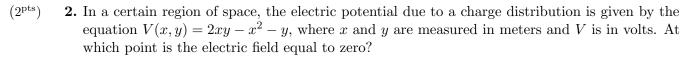
Name: Student Number:

Final Exam (80 points)

Multiple Choice: Select the best answer for each of the following questions. Write your answer as an English letter to the left of each problem.

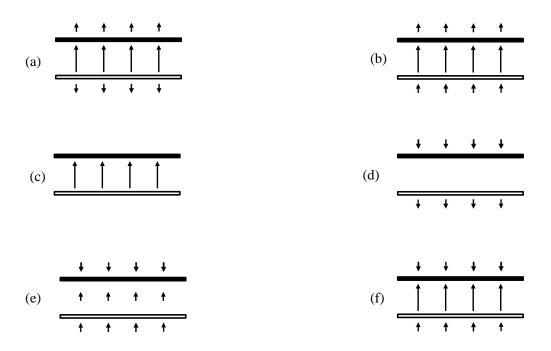
(2^{pts}) 1. All of the charged rods have the same length and the same linear charge density. Light rods are positively charged, dark rods are negatively charged. For which arrangement of rods below would the magnitude of the electric field at the origin be the largest?





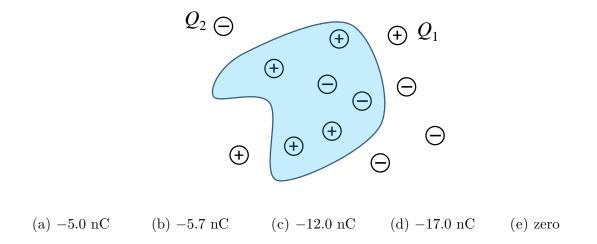
- (a) x = 0.5 m, y = 1.0 m
- (b) x = 1.0 m, y = 1.0 m
- (c) x = 1.0 m, y = 0.5 m
- (d) x = 0.5 m, y = 0.5 m
- (e) x = 0 m, y = 0 m

(2^{pts}) 3. Two uniformly charged parallel plates are separated by a small distance. The black plate is negatively charged and has *twice* the surface charge density of the positively charged white plate. Which of the figures below best represents the electric field established by the charged plates?



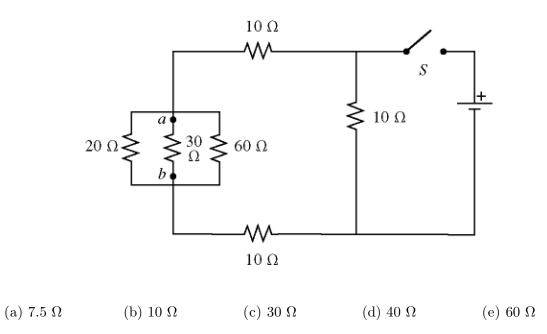
- (2^{pts}) **4.** Under electrostatic conditions, the electric field just outside the surface of any charged conductor:
 - (a) is always parallel to the surface of the conductor.
 - (b) is always zero.
 - (c) is always perpendicular to the surface of the conductor.
 - (d) is perpendicular to the conductor surface only if it is a sphere, cylinder, or flat sheet.
 - (e) can have nonzero components perpendicular to and parallel to the conductor surface.

(2^{pts}) 5. The shaded surface in the figure represents a closed Gaussian surface which encloses a subset of a collection of nearby point charges. All of the positive charges are identical and have a charge of $Q_1 = 5.0$ nC. All of the negative point charges have charge Q_2 . The net electrical flux through the Gaussian surface is $\Phi_e = -452 \text{ N m}^2/\text{C}$. Determine the value of Q_2 .



- (2^{pts}) 6. A certain fuse "blows" if the current in it exceeds 1.0 A. At the instant that the fuse blows the current density in the fuse is 620 A/cm². What is the *diameter* of the cylindrical wire in the fuse?
 - (a) 0.23 mm
 - (b) 0.45 mm
 - (c) 0.63 mm
 - (d) 0.68 mm
 - (e) 0.91 mm

(2^{pts})
 7. In the circuit shown in the figure below, an ideal ohmmeter is connected across *ab* with switch S open. All of the connecting leads have negligible resistance. The reading of the ohmmeter will be closest to:

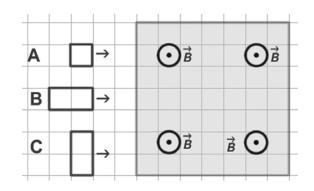


(2^{pts}) 8. An electron enters a magnetic field of 0.75 T with a velocity perpendicular to the direction of the field. At what frequency does the electron traverse a circular path? ($m_{\rm e} = 9.11 \times 10^{-31}$ kg and $q_{\rm e} = -1.6 \times 10^{-19}$ C)

- (a) $4.8 \times 10^{-11} \text{ Hz}$
- (b) 4.8×10^{-7} Hz
- (c) $2.1 \times 10^{10} \text{ Hz}$
- (d) $2.1 \times 10^{14} \text{ Hz}$

- (2^{pts}) 9. A thin copper rod that is 1.0 m long and has a mass of 0.050 kg is in a magnetic field of 0.10 T. What minimum current in the rod is needed in order for the magnetic force to cancel the weight of the rod?
 - (a) 1.2 A (b) 2.5 A (c) 4.9 A (d) 7.6 A (e) 9.8 A

(2^{pts}) 10. The figure shows three metallic rectangular loops labelled A, B, and C heading towards a region where a uniform static magnetic field exists. The loops move with the same constant velocity and all have the same resistance. Their relative sizes are indicated by the background grid. As the loops are entering the magnetic field they will have an induced electric current in them. For which coil will the current be the greatest?



- (a) **A**
- (b) **B**
- (c) **C**
- (d) The current is the same in all three loops since they all move with the same velocity.
- (e) There is no induced current in any of the loops since they are moving at constant velocity.

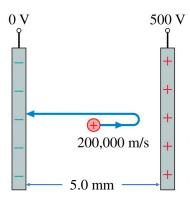
Free Response: Write out complete answers to the following questions. Show your work since it allows us to be generous with partial credit.

(10^{pts}) **11.** A doubly ionized carbon atom (with charge +2e) is located at the origin of the x-axis, and an electron (with charge -e) is placed at x = 8.00 cm.

a) There is one location along the x-axis at which the electric field is zero. Find the x coordinate of this point in cm. (5 marks)

b) Assume that the electric potential is defined to be zero infinitely far away from the particles. Unlike the electric field, the potential will be zero at multiple points near the particles. Find the **two points along the** x-axis at which the potential is zero. Give the two locations in cm. (5 marks)

(10^{pts}) **12.** A proton is fired with a speed of 2.0×10^5 m/s from the midpoint of a capacitor toward the positive plate. The proton charge and mass are 1.60×10^{-19} C and 1.67×10^{-27} kg respectively.

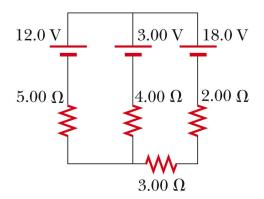


a) How far is the proton from the positive plate before it comes momentarily to a stop? (4 marks)

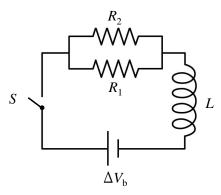
- b) What is the proton's speed when it collides with the negative plate? (4 marks)
- c) What is the charge density (charge per unit area) on the capacitor plates? (2 marks)

PHYS 102/FINAL

(10^{pts}) 13. Find the current in each of the three batteries in the circuit below. For each of the currents, indicate if the current through the battery is directed towards to top of the page or the bottom of the page.



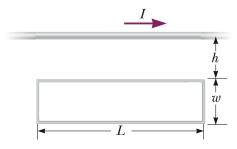
(10^{pts}) **14.** You are working in the lab with the circuit shown in the figure. Initially, switch S has been open for a long time. $R_1 = 100 \ \Omega \pm 10\%$, $R_2 = 200 \ \Omega \pm 15\%$, and $L = 75 \ \text{mH} \pm 25\%$.



a) The time constant of a series LR-circuit is given by $\tau = L/R$. Determine τ and its uncertainty for the circuit given above. (7 marks)

b) At t = 0, the switch is closed. If $\Delta V_{\rm b} = 12.0$ V, what is the current current in the battery the instant after the switch is closed? What is |dI/dt| the instant after the switch is closed? Uncertainty estimates are not required for part b), just give numerical values and units for I and |dI/dt|. (3 marks)

(10^{pts}) **15.** A rectangular loop of wire is located a distance h from an infinitely long straight wire that carries current I, as shown in the figure below.

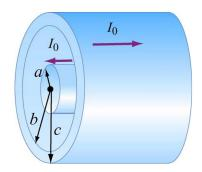


a) Find the magnetic flux through the loop in terms of I and the dimensions given in the figure. (4 marks)

b) If the current in the long straight wire decreases as $I(t) = I_0 e^{-at}$, where I_0 and a are constants, find the induced emf in the rectangular loop. [If you cannot answer part a) and require the flux for part b), take $\Phi_m = CI(t)$ where C is a constant.] (4 marks)

c) Is the induced current in the loop clockwise or counter-clockwise? Give your reasoning. (2 marks)

(10^{pts}) **16.** A coaxial cable consists of a solid inner conductor of radius a, surrounded by a concentric cylindrical tube of inner radius b and outer radius c. The conductors carry equal and opposite currents I_0 distributed uniformly across their cross-sections. Note that the figure below shows only a short section of the very long coaxial cable.



a) Find an expression for the magnitude of magnetic field in the hollow section (a < r < b) of the coaxial cable, where r is the distance measured from the central axis of the cable. Show your work, simply writing down the correct answer will not result in full marks. (4 marks)

b) What is the magnitude of the magnetic field outside the cylindrical tube (r > c)? (2 marks)

c) Find an expression for the magnitude of the magnetic field within the wall of the cylindrical tube (b < r < c). Give your answer in terms of I_0 , r, and the dimensions given in the figure. (4 marks)

Potentially Useful Formulae – page 1 of 2 Detach this sheet and keep it.

 $g = 9.81 \text{ m/s}^2$ $K = 8.99 \times 10^9 \text{ N m}^2/\text{C}^2$ Electron: $q_{\rm e} = -e = -1.60 \times 10^{-19} \text{ C}$ $v = v_{\rm i} + a_{\rm c}\Delta t$ $x = x_{\rm i} + v_{\rm i}\Delta t + \frac{1}{2}a_{\rm c}\left(\Delta t\right)^2$ $v^2 = v_i^2 + 2a_c\Delta x$ $\vec{F} = \frac{1}{4\pi\varepsilon_0} \frac{q_1 q_2}{r^2} \hat{r}$ $\Phi_{\rm e} = \int\limits_{\rm surface} \vec{E} \cdot d\vec{A}$ $U_{\rm elec} = \frac{1}{4\pi\varepsilon_0} \frac{q_1 q_2}{r}$ $\Delta V = V_{\rm f} - V_{\rm i} = -\int_{\rm i}^{\rm f} ec{E} \cdot dec{s}$ $C = \frac{Q}{\Delta V_{\rm C}}$ parallel: $C_{\text{eq}} = \sum_{i} C_{i}$ $U_{\rm C} = \frac{Q^2}{2C} = \frac{1}{2}C \left(\Delta V_{\rm C}\right)^2 = \frac{1}{2}Q\Delta V_{\rm C}$

$x = \frac{-b \pm \sqrt{b^2 - 4ac}}{2a}$
$\varepsilon_0 = \frac{1}{4\pi K} = 8.85 \times 10^{-12} \text{ C}^2/\text{N}\text{m}^2$
$m_{\rm e}=9.11\times 10^{-31}~\rm kg$
$\mu_0 = 4\pi \times 10^{-7} \text{ Tm/A} = 1.257 \times 10^{-6} \text{ Tm/A}$
$\vec{A} \cdot \vec{B} = AB\cos\theta = A_x B_x + A_y B_y + A_z B_z$
$\left \vec{A} \times \vec{B} \right = AB \sin \theta$
$\vec{E} = \vec{F}/q$ $\vec{E}_{net} = \sum_i \vec{E}_i$
$\oint \vec{E} \cdot d\vec{A} = \frac{Q_{\rm in}}{\varepsilon_0}$
$V = U_{ m elec}/q$ $V_{ m net} = \sum_i V_i$
$E_s = -\frac{dV}{ds}$
parallel plate cap.: $C_0 = \varepsilon_0 \frac{A}{d}$ $C = \kappa C_0$
series: $\frac{1}{C_{\text{eq}}} = \sum_{i} \frac{1}{C_{i}}$

Potentially Useful Formulae – page 2 of 2 Detach this sheet and keep it.

 $I = \frac{dQ}{dt}$ $J = \frac{I}{A} = n_{\rm e} e v_{\rm d}$ $\Delta V_{\rm loop} = \sum_{i} \left(\Delta V \right)_i = 0$ $\sum I_{\rm in} = \sum I_{\rm out}$ $R = \rho \frac{L}{A}$ $\Delta V_{\rm R} = IR$ series: $R_{\rm eq} = \sum_i R_i$ parallel: $\frac{1}{R_{eq}} = \sum_{i} \frac{1}{R_i}$ $P_{\rm R} = I\Delta V_{\rm R} = I^2 R = \frac{(\Delta V_{\rm R})^2}{R}$ $P_{\text{bat}} = I\mathscr{E}$ $B_{\text{loop}} = \frac{\mu_0 I}{2R}$ $B_{\text{wire}} = \frac{\mu_0 I}{2\pi d}$ $\oint \vec{B} \cdot d\vec{s} = \mu_0 I_{\text{through}}$ $\vec{F} = I\vec{\ell} \times \vec{B}$ $\vec{F} = q\vec{v} \times \vec{B}$ $\Phi_{\rm m} = \int\limits_{\rm area \ of \ loop} \vec{B} \cdot d\vec{A}$ $\mathscr{E} = v\ell B$ $\mathscr{E} = \left| \frac{d\Phi_{\rm m}}{dt} \right|$ $L = \frac{\Phi_{\rm m}}{I}$ $\Delta V_{\rm L} = -L \frac{dI}{dt}$ $U_{\rm L} = \frac{1}{2} L I^2$